

HAY



Developed for the H-B

National Testing Curriculum Committee June 2020, Revised 2024 <u>H-B SOP</u>: Identify and evaluate hay samples for suitability and safety.

<u>H-B Card</u>: Random selection.

- Discuss why you do/don't use this product, addressing: Availability and cost; Suitability and safety of product.
- Is the sample of good or poor quality? Defend your thoughts.
- Discuss the origin, if applicable.
- Identify any seasonal variations when using this product, if applicable.


<u>References</u>: D Manual of Horsemanship (2nd Edition) pp. 201-205 C Manual of Horsemanship (2nd Edition) pp. 168-169 HB-A Manual of Horsemanship (2nd Edition) pp. 451-456

Directions: With paper & pencil view the pictures & name the samples.

<u>Study Suggestion</u>: On an index card put the picture on the front and all the information about it on the back: pros, cons, why You do/don't use it, cost, availability, safety, suitability, grass/legume, etc.


<u>Remember:</u> Samples vary (due to age, harvesting, location, etc.) and different types are available in different regions of the country. Samples are better than photos. You may only have some of these in your region.





Z













































Slide #	GRASS	FACTS
3	alfalfa	
4	Alfalfa cubes	
5	Alfalfa cubes	
6	Timothy	
7	Orchard-CA	
8	Bermuda-CA	
9	Fescue	
10	Alfalfa-CA	
11	Timothy-CA	
12	Coastal Bermuda	
13	Oat Hay	
14	Giant Bermuda	
15	Grass hay	
16	Grass Hay	
17	Grass and clover mix	
18	Teff	
19	Alfalfa	
20	Silage	

d s at acy rt, me

Thank you to all the people who allowed me to take pictures of their hay samples at H-B Certifications and Clinics, and those wonderful National Examiner friends (Stacy Anderson, Shelley Kincaid, Erin Boddaert, Debra Sue Waters and others) who sent me pictures.

Kim Lowman Vollmer